



How to Fill in an Application in the FTP system

Anders STJERNBERG

European Education and Culture Executive Agency (EACEA)







Anders STJERNBERG

Call Coordinator

European Education and Culture Executive Agency (EACEA)



4 Technical Steps for the **Coordinating organisation submitting the application**



1. Applicant coordinator has to have an **EU Login account** (formerly ECAS)

2. Ensure that applicant & partner organisations have a **PIC** (Participant Identification Code)

3. Find the funding opportunity call on the Funding & Tender Opportunities Portal (F&TOP).

4. Fill in the

e-application form
& submit



Steps 1-2



1. Applicant coordinator has to have:

EU Login account (= formerly ECAS account)

2. Organisation of applicant coordinator and partner organisations must have:

9-digit PIC (Participant Identification Code)



https://ec.europa.eu/info/funding-tenders/opportunities/portal/screen/how-to-participate/how-to-participate/1



EU Log-in Account



3 Create an EU Login account



Each user has to have an EU Login account to log in on the Portal. If you already have such an account, you can use it for any interactions supported on this site from proposal submission to reporting.

If you do not have an account yet, you need to create it by clicking on the REGISTER button. Otherwise you get access only to the public services of the site (eg. searching funding opportunities, reading guidance, etc.)

Register an EU login account



EU Login

Use or create your unique identifier for individuals with work e-mail address

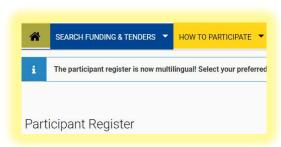


EU Login One account, many EU services		Where is ECAS?
	Create an account	
	Help for external users First name Last name	
	E-mail	
11 11 11 14	Confirm e-mail	
	E-mail language English (en)	



Check & find the 9-digit
PIC of the applicant
coordinator's organisation

Or register your organisation for the first time to get the **9-digit PIC**







Is your organisation already registered? PIC search

Please check whether your organisation has already been registered. If so, no need to register it again.

Search a PIC

Register your organisation

To register your organisation or as a natural person, you need to login into the Portal or, if you are a new t Check what information you need to register in the Online Manual - and keep it to hand during the registra

Register your organisation



or

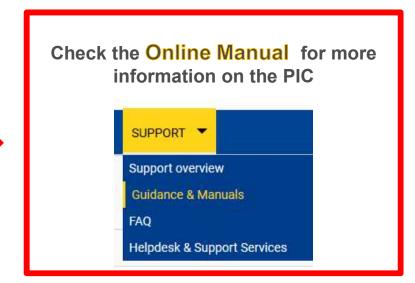
Use of PIC

The applicant coordinator needs to enter all participating organisations' PICs into the application form Part A:

- of the applicant coordinator.
- of the full partners, and
- of the associate partners

The application can be **submitted without a valid PIC.**

- The validation of the PIC is <u>compulsory</u> <u>before</u> the signature of the Grant Agreement
- A set of documents is needed to validate a PIC → takes time



It is recommended to prepare in advance the documentation which will be requested for the validation of your PIC



3. Find the funding opportunity call on the F&TOP (Funding & Tender Opportunities Portal)



EACEA's funding opportunity calls are also published on the European Commission's

Funding & Tender
Opportunities Portal
(F&TP)

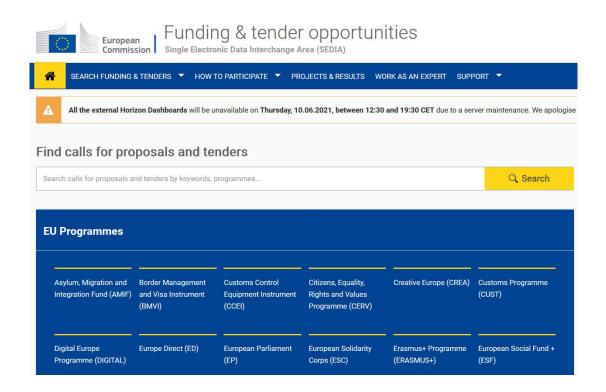
Funding opportunities are made available through 'calls for proposals'.

https://ec.europa.eu/info/funding-tenders/opportunities/portal/screen/home



The Portal F&TOP

https://ec.europa.eu/info/funding-tenders/opportunities/portal/screen/home







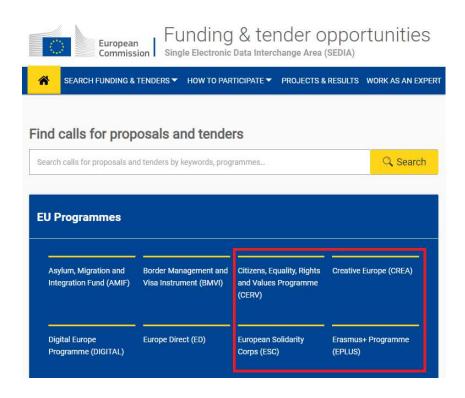
EACEA's funding programmes

Funding programmes are subdivided by calls for proposals.

EACEA's 4 funding programmes :

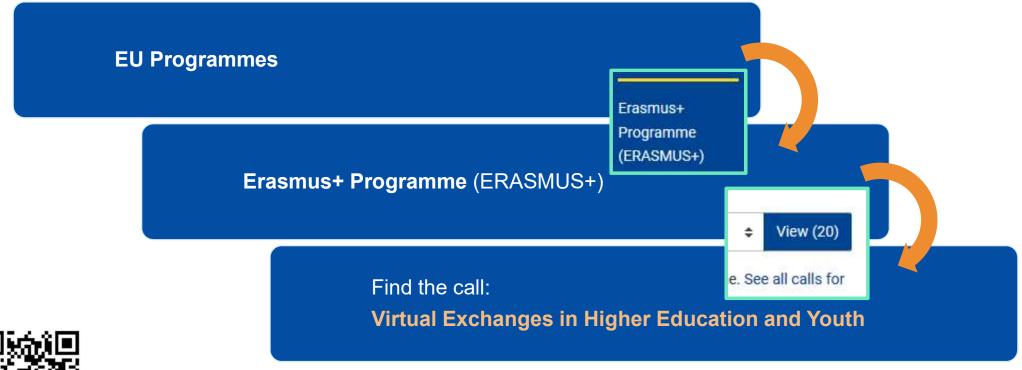
- Erasmus+ Programme (EPLUS)
- Creative Europe
- European Solidarity Corps
- Citizens, Equality, Rights and Values programme







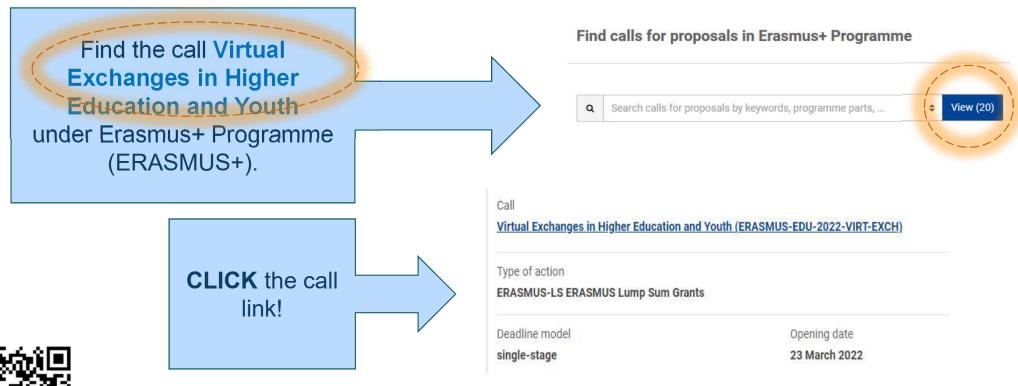
Where to find Erasmus+ Virtual Exchanges call







Where to find Erasmus+ Virtual Exchanges call







TIPs

Carefully read all the information related to the call. This should give you all the information you need in order to apply

If in doubt, you can access support resources at any moment from the portal

der opportuniti

nge Area (SEDIA)







Example: How to start your application

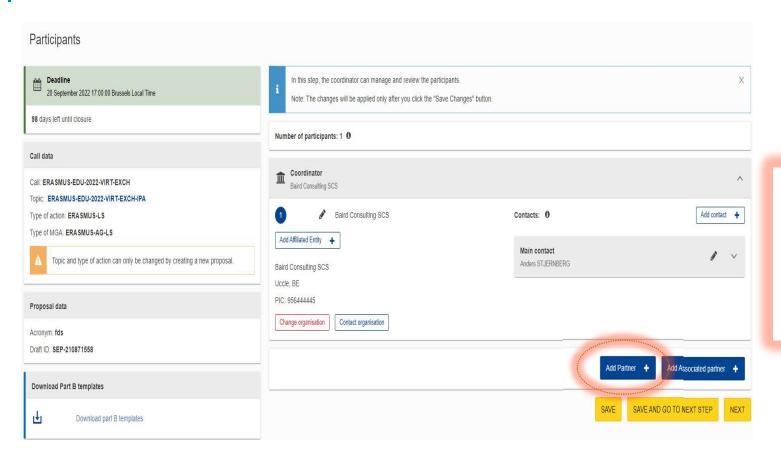


	Find your organisation		
Call data	PIC 0	9 Short name ① *	250 Search
Call: ERASMUS-EDU-2022-VIRT-EXCH			Sedicii
Topic: ERASMUS-EDU-2022-VIRT-EXCH-IPA	Organisations you have been previous	ly associated with. (Click to select)	
Type of action: ERASMUS-LS	PIC: 956444445	PIC: 913842918	
Type of MGA: ERASMUS-AG-LS	Baird Consulting SCS	Test Camelia-Valeria	
⚠ Topic and type of action can only be changed by creating a new proposal.	Vieille rue du Moulin-Rouge 20 Uccle,BE	place Rogier Brussels,BE	
Download Part B templates			
Download part B templates	Your role		
Support & Helpdesk	Please indicate your role in this propos	al*	
	Main contact		
☐ Online Manual	O Contact person		
☑ IT Helpdesk ② FAQ			
Service Desk:	Your proposal		
EC-FUNDING-TENDER-SERVICE-DESK@ec.europa.eu	It will appear also in the "General Inform	mation" section of the Application Form Part A and can also be updated there.	
	Acronym*	Enter value	
+32 2 29 92222		Litte), value	
	Short Summary *	Enter value	[2000]
		t .	
			SAVE AND GO TO NEXT STEP
			SAVEARID GO TO NEAT STEP



Example: How to add partners





- Follow the same steps as before.
- Add partners by searching for them using their PIC.







F&TP online manual	https://webgate.ec.europa.eu/funding-tenders- opportunities/display/OM/Online+Manual
Key steps "how to participate"	https://ec.europa.eu/info/funding- tenders/opportunities/portal/screen/how-to-participate/how-to- participate/1
F&TOP support section	https://ec.europa.eu/info/funding- tenders/opportunities/portal/screen/support/support
EACEA website 'How to get a grant'	https://www.eacea.ec.europa.eu/grants/how-get-grant_en

